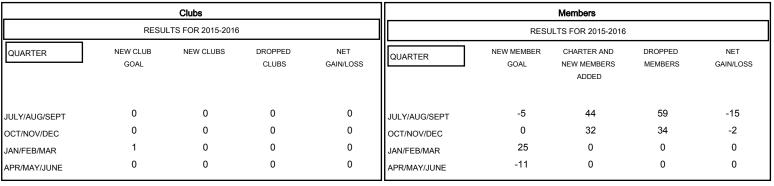


MONTHLY MEMBERSHIP PROGRESS REPORT

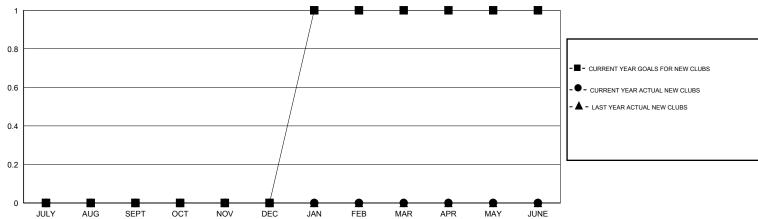
District 1 J


Results as of: 11/30/2015

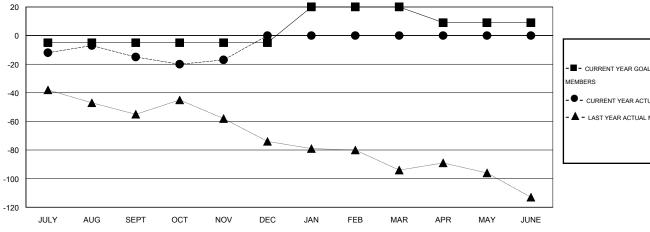
THOMAS MATNEY **LOCATION ILLINOIS** GMT CA 1



GOALS AND ACTUAL NEW CLUBS CUMULATIVE







■- c	URRENT YEAR GOALS FOR NEW
MEMBERS.	

CURRENT YEAR ACTUAL MEMBERS

- LAST YEAR ACTUAL MEMBERS

DROPPED CLUBS: 0	
DROPPED MEMBERS	
DECEASED	15
CLUB CANCELLED	0
OTHER	78
TOTAL	93

30 CLUBS OF 63 ADDED 1 OR MORE NEW MEMBERS	GENDER DISTRIBUTION MALE 1,869 (80.42) FEMALE 455 (19.58%)	·
CLICK HERE FOR HEALTH ASSESSMENT DATA	FAMILY UNIT MEMBERS HEAD OF HOUSEHOLD	199 94

NON-HEAD OF HOUSEHOLD

105